


ITEM #	
MODEL #	
NAME #	
SIS #	
AIA #	



#### 586213 (PUET09KTEO)

Electric tilting Pressure Braising Pan 90lt with steam condensation function and core temperature sensor, GuideYou panel, wall mounted

## **Short Form Specification**

## Item No.

AISI 304 stainless steel construction. GN compliant pan size; 18mm thick pan bottom (15mm mild steel and 3 mm AISI 316 stainless steel). Insulated and counterbalanced lid. Motorized tilting with variable speed control. Pan can be tilted beyond 90° to completely empty the food. The electric heating elements are mounted under the well. Safety thermostat protects the pan from overheating. A precise, electronic control of pan bottom temperature ensures fast reaction and exact adherence to preselected cooking temperatures between 50° and 250°C. Automatic steam elimination at the end of the cooking cycle. It can be used for poaching or steaming (with the lid open); simmering and boiling (with open or closed lid); pressure cooking of multiple produces possible thanks to the use of suspended GN 1/1 containers. TOUCH control panel. SOFT function. PRESSURE function. Possibility to store recipes in single or multiphase cooking process, with different temperature settings. Built in temperature sensors for precise control of cooking process. Core Temperature Sensor provides efficient temperature control. IPX6 water resistant. Configuration: wall mounted.

### Main Features

- Multifunctional cooking appliance used for roasting, pot-roasting, braising, simmering, boiling, pressure cooking and steaming.
- Pan size is GN compliant.
- Easy to clean cooking surface due to largeradius edges and corners.
- Thermoblock heating system for optimal temperature distribution and high temperature stability.
- Pan bottom with two individually adjustable heating zones, each with a temperature sensor
- Safety mechanism prevents lid from opening, even in case of voluntary attempt, when cooking under pressure.
- Temperature sensors provides efficient temperature control: the power is supplied as and when required to keep the set temperature value without exceeding it.
- Safety valve on the lid avoids overpressure in the food compartment.
- Cooking with a working pressure of 0.45 bar reduces cooking times.
- IPX6 water resistant.
- Optimum heat distribution in the food provides best cooking results in terms of taste, colour and consistency and in terms of vitamin preserving.
- Overnight cooking: saving electricity and time.
- Motorized, variable pan tilting with "SOFT STOP". Tilting and pouring speeds can be precisely adjusted. Pan can be tilted over 90° to facilitate pouring and cleaning operations.
- "Pressure function": once the pressure lid is locked, the system automatically regulates itself.
- Built in temperature sensor to precisely control the cooking process.
- Core Temperature Sensor (CTS): multi-sensor food probe, 6 sensors, 0,5 °C accuracy, provides efficient temperature control. The power is supplied as and when required to keep the set temperature value without exceeding it and once reached, the food is ready to be served.
- No overshooting of cooking temperatures, fast reaction.
- USB connection to easily update the software, upload/download recipes and download HACCP data.

#### Construction

- External panelling and internal frame made of 1.4301 (AISI 304) stainless steel.
- Multipurpose non-stick cooking surface in 18







mm thick compound: 3 mm shot-blasted 1.4404 (AISI 316L) stainless steel surface, seamlessly welded to the mild steel bottom.

- Double-lined insulated lid in 1.4301 (AISI 304) stainless steel mounted on the cross beam of the unit, counterbalanced by a hinge that remains open in all positions.
- 15 mm thick heating layer concealed below the entire pan bottom, to provide high thermal diffusion and heat storage properties.
- Water mixing tap is available as optional accessory to make water filling and pan cleaning easier.
- Heatproof handle with non-slip surface.
- Front-mounted inclined led "TOUCH" control panel with recessed deep drawn casing, features self-explanatory display functions which guide operator throughout the cooking process: simultaneous display of actual and set temperature as well as set cooking time and remaining cooking time; real time clock; "SOFT" control for gentle heating up for delicate food; 9 power simmering levels from gentle to heavy boiling; timer for deferred start; error display for quick trouble-shooting.
- Pressure lid fitted with a proven fast-acting lock which is simple and safe in operation.
- "Boiling" or "Braising" mode functions.
- Minimised presence of narrow gaps for easier cleaning of the sides to meet the highest hygiene standards.
- Can be prearranged for energy optimisation or external surveillance systems (optional).
- 98% recyclable by weight; packaging material free of toxic substances.
- Lateral surface of the vessel in DIN 1.4301/AISI 304.
- GuideYou Panel activated by the uservia settings to easily follow the multiphase recipes, granting a proper and controlled cooking and a better appliance optimization.

The system will provide maintenance reminders, in line with ESSENTIA program, helping the user to properly take care of the product, avoiding downtimes.

- Highly-visible and bright led TOUCH control panel features user-friendly icons and intuitive selfexplanatory command options. Display visualizes:
  - Actual and set temperature
  - Set and remaining cooking time
  - Pre-heating phase (if activated)
  - GuideYou Panel (if activated)
  - Deferred start
  - Soft Function to reach the target temperature smoothly
  - 9 Power Control levels from simmering to fierce boiling
  - Pressure mode (in pressure models)
  - Stirrer ON/OFF settings (in round boiling models)
  - Error codes for quick trouble-shooting
  - Maintenance reminders

## User Interface & Data Management

• Connectivity ready for real time access to connected

appliances from remote and data monitoring (requires optional accessory – contact the Company for more details).

#### Sustainability



• High-quality thermal insulation of the pan saves energy and keeps operating ambient temperature low.

Optional Accessories		
<ul> <li>Strainer for dumplings for all tilting &amp; stationary braising and pressure braising pans (except 80lt) and for all stationary rectangular and 100lt round boiling pans</li> </ul>	PNC 910053	
<ul> <li>Scraper for dumpling strainer for boiling and braising pans</li> </ul>	PNC 910058	
<ul> <li>Suspension frame GN1/1 for rectangular boiling and braising pans</li> </ul>	PNC 910191	
<ul> <li>Base plate 1/1 GN for braising pans</li> </ul>	PNC 910201	
<ul> <li>Perforated container with handles 1/1GN (height=100mm) for boiling and braising pans</li> </ul>	PNC 910211	
<ul> <li>Perforated container with handles 1/1GN (height 150mm) for boiling and braising pans</li> </ul>	PNC 910212	
<ul> <li>Small perforated shovel for braising pans (PFEN/PUEN)</li> </ul>	PNC 911577	
<ul> <li>Small shovel for braising pans (PFEN/PUEN)</li> </ul>	PNC 911578	
<ul> <li>Perforated container with handles 1/1GN (height 200mm) for boiling and braising pans</li> </ul>	PNC 911673	
<ul> <li>C-board (length 1200mm) for tilting units - factory fitted</li> </ul>	PNC 912184	
<ul> <li>Power Socket, CEE16, built-in, 16A/400V, IP67, red-white - factory fitted</li> </ul>	PNC 912468	
<ul> <li>Power Socket, CEE32, built-in, 32A/400V, IP67, red-white - factory fitted</li> </ul>	PNC 912469	
<ul> <li>Power Socket, SCHUKO, built-in, 16A/230V, IP68, blue-white - factory fitted</li> </ul>	PNC 912470	
<ul> <li>Power Socket, TYP23, built-in, 16A/230V, IP55, black - factory fitted</li> </ul>	PNC 912471	
<ul> <li>Power Socket, TYP25, built-in, 16A/400V, IP55, black - factory fitted</li> </ul>	PNC 912472	
<ul> <li>Power Socket, SCHUKO, built-in, 16A/230V, IP55, black - factory fitted</li> </ul>	PNC 912473	
<ul> <li>Power Socket, CEE16, built-in, 16A/230V, IP67, blue-white - factory fitted</li> </ul>	PNC 912474	



• Power Socket, TYP23, built-in,

Power Socket, SCHUKO, built-in,

16A/230V, IP54, blue - factory fitted

16A/230V, IP54, blue - factory fitted

PNC 912475

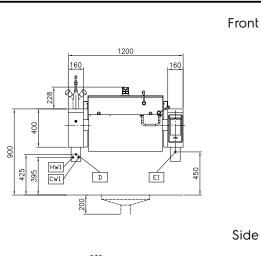
PNC 912476

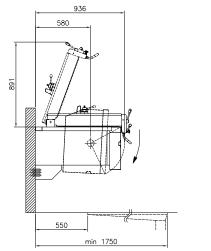


<ul> <li>Power Socket, TYP25, built-in, 16A/400V, IP54, red-white - factory fitted</li> </ul>	PNC 912477	<ul> <li>Connectivity kit for ProThermetic Boiling and Braising Pans ECAP - factory fitted</li> </ul>	PNC 913577	
<ul> <li>Connecting rail kit for appliances with backsplash, 800mm</li> </ul>	PNC 912497	Recommended Detergents	DVIC 000000	
<ul> <li>Automatic water filling (hot and cold) for tilting units - to be ordered with water mixer - factory fitted</li> </ul>	PNC 912735	<ul> <li>C41 HI-TEMP RAPID DEGREASER, 1 pack of six 1 lt. bottles (trigger incl.)</li> </ul>	PNC 0S2292	
<ul> <li>Kit energy optimization and potential free contact - factory fitted</li> </ul>	PNC 912737			
<ul> <li>Mainswitch 25A, 4mm<sup>2</sup> - factory fitted</li> </ul>	PNC 912773			
<ul> <li>Spray gun for tilting units - against wall (height 400mm) - factory fitted</li> </ul>	PNC 912775			
<ul> <li>Food tap 2" for tilting braising pans (PUET-PFET) - factory fitted</li> </ul>	PNC 912780			
<ul> <li>Emergency stop button - factory fitted</li> </ul>	PNC 912784			
<ul> <li>Connecting rail kit for appliances with backsplash: modular 80 (on the left), ProThermetic tilting (on the right), ProThermetic stationary (on the left) to ProThermetic tilting (on the right)</li> </ul>				
<ul> <li>Connecting rail kit for appliances with backsplash: modular 80 (on the right), ProThermetic tilting (on the left), ProThermetic stationary (on the right) to ProThermetic tilting (on the left)</li> </ul>	PNC 912978			
<ul> <li>1 basket 1/1 GN for 40lt pasta cooker, ProThermetic braising and pressure braising pans, GN compatible (to be combined with suspension frame)</li> </ul>	PNC 913134			
<ul> <li>Scraper without handle for braising pans (PFEX/PUEX)</li> </ul>	PNC 913431			
<ul> <li>Scraper with vertical handle for braising pans (PFEX/PUEX)</li> </ul>	PNC 913432			
<ul> <li>Mixing tap with drip stop, two knobs, 685mm height, 600mm swivelling depth for PUET - factory fitted</li> </ul>	PNC 913565			
<ul> <li>Mixing tap with drip stop, one lever, 685mm height, 600mm swivelling depth for PUET - factory fitted</li> </ul>	PNC 913566			
<ul> <li>Mixing tap with two knobs, 520mm height, 600mm swivelling depth for PXXT- KWC - factory fitted</li> </ul>	PNC 913567			
<ul> <li>Mixing tap with one lever, 564mm height, 450mm swivelling depth for PXXT- KWC - factory fitted</li> </ul>	PNC 913568			
<ul> <li>Strainer for tilting pressure braising pan, 2 GN (60/90I)</li> </ul>	PNC 913575			







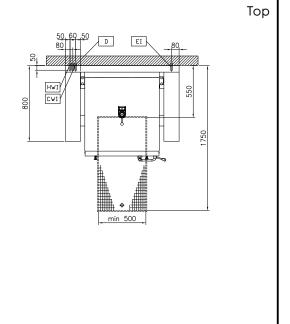


CWI1 = Cold Water inlet 1

inlet 1 HWI = Hot water inlet

D = Drain

= Electrical inlet (power)



**Electric** 

Supply voltage: 400 V/3N ph/50/60 Hz

Total Watts: 15.5 kW

Installation:

Type of installation: Wall mounted

**Key Information:** 

Working Temperature MIN: 50 °C Working Temperature MAX: 250 °C Vessel (rectangle) width: 680 mm 274 mm Vessel (rectangle) height: 558 mm Vessel (rectangle) depth: External dimensions, Width: 1200 mm External dimensions, Depth: 800 mm 400 mm External dimensions, Height: Net weight: 240 kg

Configuration: Rectangular; Tilting

Net vessel useful capacity: 90 lt
Tilting mechanism: Automatic

Double jacketed lid: ✓ 
Heating type: Direct

